



5mm x 20mm Fuses S506 Series, Time Delay, Glass Tube

Description

- · Time delay, low breaking capacity
- 5mm x 20mm physical size
- Glass tube, nickel-plated brass endcap construction
- Optional axial leads are .032" x 1.5" copper tinned
- Optional sleeve is flexible flouropolymer (Ú.L. flammability rating VW-1).
- Designed to IEC 60127-2-3

S506 ELECTRICAL CHARACTERISTICS							
	2.1 ln	2.75 ln		4 In		10 ln	
In	max	min	max	min	max	min	max
32mA-100mA	2 min	200 ms	10 sec	40 ms	3 sec	10 ms	300 ms
125mA-6.3A	2 min	600 ms	10 sec	150 ms	3 sec	20 ms	300 ms
8A-12.5A	2 min	600 ms	10 sec	150 ms	3 sec	20 ms	300 ms

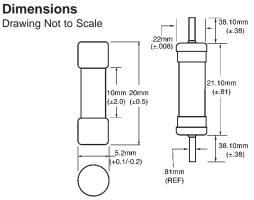
Ordering

Specify product code, option code and packaging code

Approvals

- UL Recognized Card: 500mA-6.3A (JDYX2, E75865)
- Semko Approval, 500mA-6.3A
- VDE Approval, 500mA-5A
- BSI Approval, 500mA-6.3A
- IMQ Approval, 800mA-6.3A
- MITI Approval, 1A-6.3A





SPECIFICATIONS					
Product Code	Voltage Rating AC	Interrupting Rating at Rated Voltage (50Hz) AC/DC	Typical DC Cold Resistance (ohms)*	Minimum Pre-Arching I²t (A²Sec) AC†	Maximum Voltage Drop (mV)‡
S506-500mA	250V	35A	0.268	0.67	190
S506-630mA	250V	35A	0.191	1.0	170
S506-800mA	250V	35A	0.131	2.2	150
S506-1A	250V	35A	0.064	2.7	90
S506-1.25A	250V	35A	0.046	6.7	85
S506-1.6A	250V	35A	0.039	9.7	85
S506-2A	250V	35A	0.029	15	85
S506-2.5A	250V	35A	0.024	25	85
S506-3.15A	250V	35A	0.018	51	80
S506-4A	250V	35A	0.013	88	80
S506-5A	250V	35A	0.010	150	75
S506-6.3A	250V	35A	0.009	214	75
S506-8A	250V	35A	0.007	192	80
S506-10A	250V	35A	0.005	420	75
S506-12.5A	250V	35A	0.004	812	75

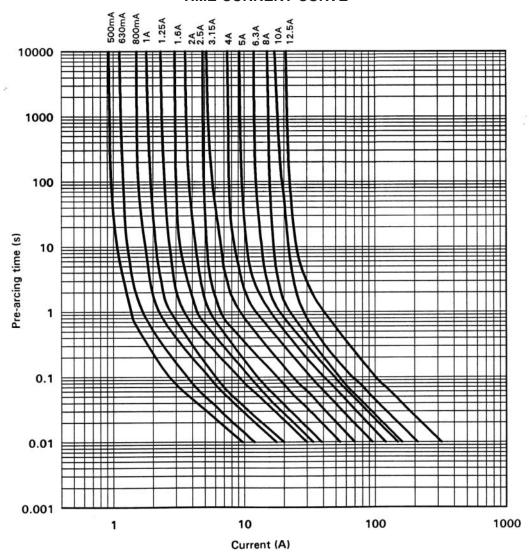
DC Cold Resistance (Measured at <10% of rated current)
Minimum Pre-Arching I²t (Measured at 10 In and rated voltage)
Maximum Voltage Drop (Voltage drop was measured at 20°C ambient temperature at rated current)






5mm x 20mm Fuses S506 Series, Time Delay, Glass Tube

TIME CURRENT CURVE



OPTION CODE				
Option Code	Description			
S	Sealed with a flouropolmer sleeve to withstand aqueous cleaning			
V	Axial leads - copper tinned wire with nickel plated brass overcaps			

PACKAGING CODE		
Packaging Code	Description	
BK	100 pieces of fuses packed into a cardboard carton with flaps folded	
BK1	1,000 pieces of fuses packed into a poly bag	
TR2	1,500 pieces of fuses packed into tape on a reel	



OC-2574 7/01

Visit us on the Web at www.cooperET.com

© Cooper Electronic Technologies 2001 3601 Quantum Boulevard Boynton Beach, Florida 33426-8638 Tel: +1-561-752-5000 Toll Free: +1-888-414-2645 Fax: +1-561-742-1178

This bulletin is intended to present product design solutions and technical information that will help the end user with design applications. Cooper Electronic Technologies reserves the right, without notice, to change design or construction of any products and to discontinue or limit distribution of any products. Cooper Electronic Technologies also reserves the right to change or update, without notice, any technical information contained in this bulletin. Once a product has been selected, it should be tested by the user in all possible applications.